


BEAM Plus Marketing Kit and Style Guide



BEAM Plus Marketing Kit and Style Guide

BEAM Plus is a comprehensive building environmental assessment tool that c ______ for the humid sub-tropical climate and dense urk in livin, environment in Hong Kong. Its objective is to mbridle different areas of sustainability. The tool is timely response to the urgent crisis of climate, _____ and global warming.

Through undergoing BEAN Plue see ments, your organisation would join hands so create a stainable future for Hong Kong.

The BEAM Plus Marketing Kit and Style Guide provides you with information on how you can successfully market your BEAM Plus project and create value for your organisation.

The kit is divided into two sections. The first section outlines the types of marketing activities where the Hong Kong Green Building Council (HKGBC) would support your organisation. The second section includes the Style Guide for the BEAM Plus Certification Seals.





After getting a rating for your project ...

The HKGBC Secretariat would contact the project owner and project BEAM Pro to arrange the issuance of certificates. For projects with a Bronze rating or above, or Satisfactory grade or above for BEAM Plus Existing Buildings V2.0 – Selective Scheme, the certificate package includes the following:-

- The certific > wi the sessment rating
- A congratula. v le er fre the HKGBC
- A cover letter detailing the project information and validity of the certain a

With the launch of BEAM Plus Project Online, ccounts, the project team can now log in to their project on the accounts to retrieve the illustrations of BEAN. This certification seals for future publicity materials, as nell as the BEAM Plus Marketing Kit and Style Guide.

Please log in to your BEAM Plus Project Online Account: https://beamplusaccount.force.com/



vojec s that achieved Unclassified / Prerequisites nie, od ruling, the certificate package includes the owing

- A subfication letter chailing the project information and validity the rational statement of t
- Promotion Guir alines for projects with Unclassified / Prerequisiter Achieved raining



How can Hong Kong Green Building Council help vou to publicise you: project?

COMBUSTIBLE

We understand that behind every ration, there are tremendous efforts invested by the project clams to make things happen. With a passion to transferent the stilling sector towards long-term sustainability, the the BC strives to work with each project team to promote the and all ing to the wider community, and to facilitate knowledge exclange among industry practitioners.

The following covers a number of supporting initiatives L ' the HKGBC, through which you can show your achievements, share your story, spread the word and exchange ideas. The list is by no means exhaustive, and we look forward to hearing your new ideas. Come share with us!

PLASTIC BOTTLE

GLASS

BATTERY & CD

CAN

Show your achievements

Make Use of BEAM Plus Certification Seals

The illustrations of BEAM Plus Certification Seals can be retrieved from the BEAM Plus Project Online Account. Project owners can adopt the search a promotion materials, including brochures and websites, is well as on advertisements and site hoardings. You can also print of on the stickers. The use of the Certification S of must be in compliance with the Style Guide which appears a the error of this document.

0000

Introduce your Project at BEAM Plus Project Directory

All the BEAM Plus registered and assessed projects are listed on the BEAM Plus Project Directory at HKGBC's website. Apart from the basic information of the project, you can add a short paragraph of project narrative to further introduce your project. All these can be updated at your BEAM Plus Project Online Account.

Please visit BEAM Plus Project Directory & Statistics: https://www.hkgbc.org.hk/eng/beam-plus/beam-plus-dir-stat/ BEAMPlusDirectory/beamplus-directory.jsp

IER SERVICE CENTR

6

Share your story

BEAM Plus Online Exhibition

BEAM Plus Online Exhibition is the on-going project directory that showcases exemplary performance of the BEAM Plus projects and help publicise BEAM Plus projects to wider general public. Every project rould have a dedicated page, where project teams car include mages, videos, green features and stories behind the dipelopment, as well as other multimedia items on the we page.

The Online Exhibition and eccord one HKGBC's promotional efforts on BEAM Plus and the projects.

Please visit: http://greenbuilding.nx

1	-	1	111			
Wa tern				-		
ting	4	-		Manda		-
	4	-	4	A	4	Ī

m

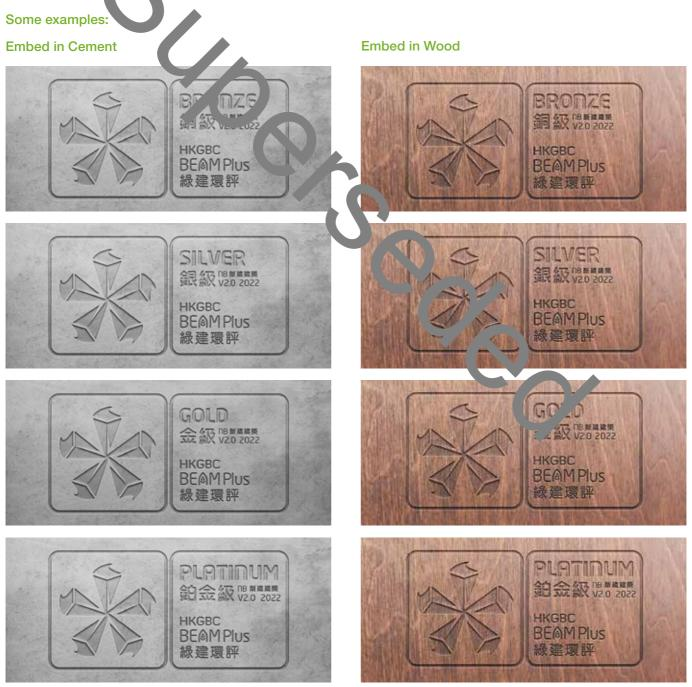
Image Bank

Upon submitting information for your BEAM, Plus Online Exhibition, you have granted the permission to HKGBC Secretariat to use the photos for promotional purposes. The images you provide will be used for a number of promotional initiatives, including presentations, promotion leaflets and publications, the HKGBC website as well as media enquiries.

Alternative Plaque Materials

HKGBC provides a plaque production service. For every BEAM Plus project (except pilot project / ND project / Volume Certification project / other as stipulated) that obtains a certificate, a standard plaque is normally supplied by HKGBC. Project owners may also purchase additional quantities of plaques from HKGBC if they desire.

To give more flexibility in promotion, project owners are also allowed to produce their own plaques of alternative materials such as cement, glass and wood the plaques may be integrated into the building's wall finishes if necessary. In the production of such plaques, project owners a lineer o follow the guidelines on page 17 and page 18 (excluding the colour guide on page 19 as the plaque may be in single colour).





Embed in Glass



The standard dimensions for the graphics on a single-colour plaque are given on page 18 for project owners' reference. Project owners should obtain the digital file of the above standard graphic from HKGBC Secretariat to ensure accuracy.

Spread the word

BEAM Plus Certification Ceremony

The HKGBC organises the Certification Ceremony every year to celebrate the achievement made by project teams whose building projects or existing buildings attain BEAM Plus certification in the year. Owners and their respective project teams are invited to participate in this meaningful event.

The ceremony is all of an occusion to give recognition to building professional, who codicate themselves to the design, construction and management or green buildings in Hong Kong, and the promotion of green building to the community.

BEAM Plus Public Exhibition

The HKGBC strives to promote green building to recommunity. Apart from online exhibition, the HK_BC wave explore opportunities to organise public exhibition. for BEAM Plus projects.

HKGBC Communication Channels

GreenMAG+ is the monthly e-Newsletter produced by the HKGBC, covering the latest developments in the green building sector of Hong Kong. The latest rating achievement of BEAM Plus projects would be featured in the e-Newsletter.

Please visit: https://www.hkgbc.org.hk/eng/news-events/ greenmag-plus/index.jsp

The HKGBC also owns its social media channels, like Facebook, Youtube and Linkedin. With the aid of project information and project photos, BEAM Plus projects and special events are introduced in these social media to widen the exposure of BEAM Plus and green buildings to the public.

G

in

hkgreenbuildingcouncil

Hong Kong Green Building Council





| Exchange | ideas

Case Sharing

The HKGBC organises regular seminars for green building professionals for Continuing Professional Development (CPD). Your project teams are welcome to share experience in planning, design and construction of the outstanding BEAM Plus projects to one rinduitry practitioners.



Green Building Tours

What a better way to learn about your project than by vis and explore the building? The HKGBC regularly organ green building tours for building professionals, such at same the public alike every year. Your project teams would hav the opportunity to interact with the participants to exchange ideas and demonstrate your commitment to sustainability.


Case Studies for Research and Development

The HKGBC is actively engaged in research development on industry standards and benchmarking tools. Your project may be invited to be a case study for our upcoming research. We are keen to encourage more knowledge exchange for best practices in green building.













How to use your BEAM Plus certification in your marketing campaign?

Include BEAM Plus Certification Seals in Your Promotional Materials

With heightened awareness of the community on environmental and sustainability issues, the BEAM Plus certification for your projects is a clear communent to going green. You can make use of your BEAM Plus rating and adopt the Certification Seals in your marketing materials.

You can obtain the artwork of the Certification Seals from your BEAM Plus Project Online Account. You can include the rating and the BEAM Plus Certification Seals in:-

Websites

Corporate websites to promote commitment of your organisation, project websites for the new development of the

Advertisements

Press releases, print or television advertisement, and musia in rviews

Display materials

Exhibition panels, posters, banners and site hoardings

Publications

Corporate newsletters, magazines, information leaflets, corporate annual reports and other marketing materials

Presentations

Seminars and conferences

HONG KONG RESIDENCES

BEA Construction Seal on your construction site hoarding.







© 2022 Hong Kong Green Building Council Limited

Can I include the Certification Seal in the sales brochure?

Since 1 April 2011, certification by BEAM Plus is one of the prerequisites for Building Authority's granting of Gross Floor Area (GFA) concessions for certain given a. A amenity features in building development projects.

As stipulated by th **Resion triar**, **Properties (First-hand Sales) Ordinance (Cap 621)**, for any new residential properties which have been granted with GL Concessions in accordance with PNAP-APP151 issued by Building Authority, the BEAM Plus assessment rating should be included in the sales brochures. In this regard, a Green Building Certification Label is provided for printing purpose on the sales bochures.

visit

Types of Labels

Three different sets of the Label are ailable for developers to incorporate in their sales brochures for respective proints a tus or assessment rating:

- Projects completed the registration and pen ng the assessment process
- Projects completed Provisional Assessment Comple
- Projects completed Final Assessment with rating graded by the

Upon successful application, the HKGBC will provide the Green Burling Certification Label in JPEG format to the applicant by email.

For details and application of the Green Building Certification Lab https://www.hkgbc.org.hk/eng/beam-plus/beam-plus-new-buildings/green index.jsp







Style Guide for BEAM Plus Certification Seal

Style Guide for BEAM Plus Certification Seal

The Style Guide for BEAM Plus Certification Seal is intended to provide clear guidelines for you to use the seals for a number of marketing initiatives. As a general rule, project owners can adopt the f at μ , their promotion materials for the building awarded with a BE. M Plus rating, and in other organisational publications for reports where specific reference is made to that building or portect.

DOs

The BEAM Plus Certification Seal should be:

- used in accordance with the technical specification set forth in this Style Guide;
- the correct and up-to-date version. Upon the issuance of the certificate, only the Certification Seal corresponding to the assessment rating can be used;
- clearly visible against the background.

, DON'Ts

The REAM Plus Certification Seal should not be used:

- A any ray without specific reference to the ass. ed building;
- to project other than the a sessed ulding;
- in a way wat is . 'each
- in a way that is 'kely to .dvercely affect the interests of the HKGBC or to oring a AM Number the HKGBC into disrepute;
- to promote the organisation generally without specific reference to the assessed building.

I Key Elements

The Certification Seals shown below are samples of illustration. Project applicants and relevant parties should refer to the rating of respective projects and the artwork of Certificat^{*} 1.5 's as provided by the HKGBC.

The Certification Seal comprises to two parts:

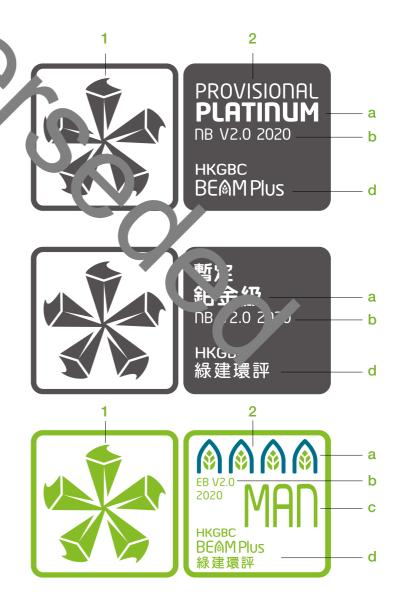
1. The corporate logo of Hong Kong Green Bun Council (HKGBC)

fo

2. The assessment type and rating of BEAM Plus certification

The details of certification:

- a. The rating / grade achieved
- b. The version number of assessment tool and the year of certification of the respective project
- c. The aspect being assessed (only applicable to BEAM Plus Existing Buildings V2.0 Selective Scheme)
- d. The name of the assessment tool and the certification body



| Layout and | Minimum Size Requirements

The BEAM Plus Certification Seals should be used in accordance with the layout and size specifications given below.

There should be a minime lear space around the Certification Seal to preserve its visibility and tegrity

The space betwee wo pa 3 of the Certification Seal is 0.03x.

The minimum clear space of Jund te Certification Seal is also 0.03x

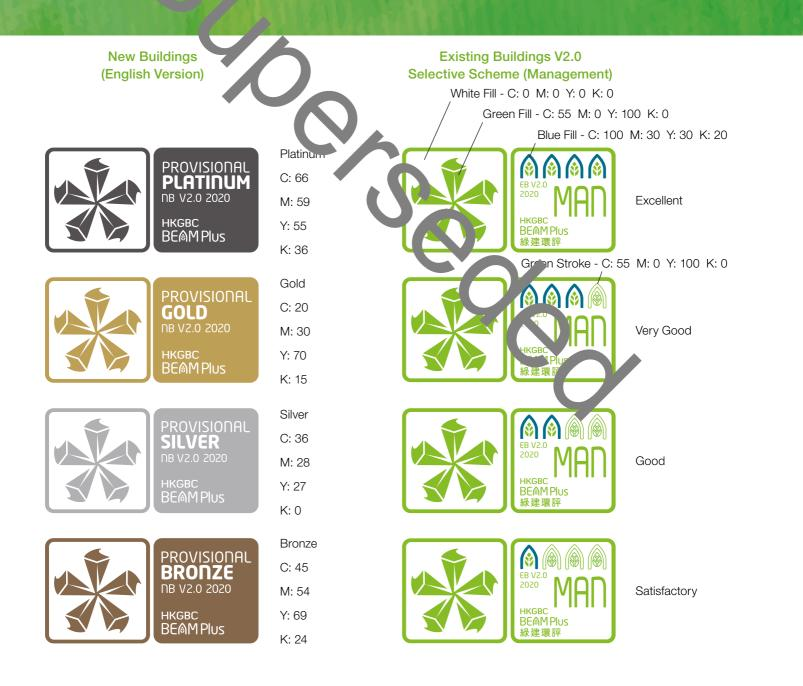


Please always use the digital file of the BEAM Plus Certification Seal artwork as provided.

I Colour Guide

Colours play a vital role in the identity of the Certification Seals. The Certification Seal should only be used in accordance with the colour specifications below.

To maintain visibility and $\frac{1}{2}$ $(1 + 1)^{+}$ $(1 + 1)^{+}$ $(1 + 1)^{+}$ $(1 + 1)^{+}$ $(1 + 1)^{+}$ $(1 + 1)^{+}$ $(1 + 1)^{+}$ $(1 + 1)^{+}$ $(1 + 1)^{+}$ $(1 + 1)^{+}$ $(1 + 1)^{+}$ $(1 + 1)^{+}$ $(1 + 1)^{+}$ $(1 + 1)^{+}$ $(1 + 1)^{+}$ $(1 + 1)^{+}$ $(1 + 1)^{+}$ $(1 + 1)^{+}$ $(1 + 1)^{+}$ $(1 + 1)^{+}$ $(1 + 1)^{+}$ $(1 + 1)^{+}$ $(1 + 1)^{+}$ $(1 + 1)^{+}$ $(1 + 1)^{+}$ $(1 + 1)^{+}$ $(1 + 1)^{+}$ $(1 + 1)^{+}$ $(1 + 1)^{+}$ $(1 + 1)^{+}$ $(1 + 1)^{+}$ $(1 + 1)^{+}$ $(1 + 1)^{+}$ $(1 + 1)^{+}$ $(1 + 1)^{+}$ $(1 + 1)^{+}$ $(1 + 1)^{+}$ $(1 + 1)^{+}$ $(1 + 1)^{+}$ $(1 + 1)^{+}$ $(1 + 1)^{+}$ $(1 + 1)^{+}$ $(1 + 1)^{+}$ $(1 + 1)^{+}$ $(1 + 1)^{+}$ $(1 + 1)^{+}$ $(1 + 1)^{+}$ $(1 + 1)^{+}$ $(1 + 1)^{+}$ $(1 + 1)^{+}$ $(1 + 1)^{+}$ $(1 + 1)^{+}$ $(1 + 1)^{+}$ $(1 + 1)^{+}$ $(1 + 1)^{+}$ $(1 + 1)^{+}$ $(1 + 1)^{+}$ $(1 + 1)^{+}$ $(1 + 1)^{+}$ $(1 + 1)^{+}$ $(1 + 1)^{+}$ $(1 + 1)^{+}$ $(1 + 1)^{+}$ $(1 + 1)^{+}$ $(1 + 1)^{+}$ $(1 + 1)^{+}$ $(1 + 1)^{+}$ $(1 + 1)^{+}$ $(1 + 1)^{+}$ $(1 + 1)^{+}$ $(1 + 1)^{+}$ $(1 + 1)^{+}$ $(1 + 1)^{+}$ $(1 + 1)^{+}$ $(1 + 1)^{+}$ $(1 + 1)^{+}$ $(1 + 1)^{+}$ $(1 + 1)^{+}$ $(1 + 1)^{+}$ $(1 + 1)^{+}$ $(1 + 1)^{+}$ $(1 + 1)^{+}$ $(1 + 1)^{+}$ $(1 + 1)^{+}$ $(1 + 1)^{+}$ $(1 + 1)^{+}$ $(1 + 1)^{+}$ $(1 + 1)^{+}$ $(1 + 1)^{+}$ $(1 + 1)^{+}$ $(1 + 1)^{+}$ $(1 + 1)^{+}$ $(1 + 1)^{+}$ $(1 + 1)^{+}$ $(1 + 1)^{+}$ $(1 + 1)^{+}$ $(1 + 1)^{+}$ $(1 + 1)^{+}$ $(1 + 1)^{+}$ $(1 + 1)^{+}$ $(1 + 1)^{+}$ $(1 + 1)^{+}$ $(1 + 1)^{+}$ $(1 + 1)^{+}$ $(1 + 1)^{+}$ $(1 + 1)^{+}$ $(1 + 1)^{+}$ $(1 + 1)^{+}$ $(1 + 1)^{+}$ $(1 + 1)^{+}$ $(1 + 1)^{+}$ $(1 + 1)^{+}$ $(1 + 1)^{+}$ $(1 + 1)^{+}$ $(1 + 1)^{+}$ $(1 + 1)^{+}$ $(1 + 1)^{+}$ $(1 + 1)^{+}$ $(1 + 1)^{+}$ $(1 + 1)^{+}$ $(1 + 1)^{+}$ $(1 + 1)^{+}$ $(1 + 1)^{+}$ $(1 + 1)^{+}$ $(1 + 1)^{+}$ $(1 + 1)^{+}$ $(1 + 1)^{+}$ $(1 + 1)^{+}$ $(1 + 1)^{+}$ $(1 + 1)^{+}$ $(1 + 1)^{+}$ $(1 + 1)^{+}$ $(1 + 1)^{+}$ $(1 + 1)^{+}$ $(1 + 1)^{+}$ $(1 + 1)^{+}$ $(1 + 1)^{+}$ $(1 + 1)^{+}$ $(1 + 1)^{+}$ $(1 + 1)^{+}$ $(1 + 1)^{+}$ $(1 + 1)^{+}$ $(1 + 1)^{+}$ (1 +



I Unacceptable Usage

The examples shown he are sure common misuses of the Do not remove the details of distort the symbol Do not change the relative size lo n certification of the elements or logotype 鉑金級 NB V1.2 2015 2015 HKGBC ₩ 健環評 綠建環評 Do not incorporate the seal as Do not alter the colour of the Do not alter the proportional **Certification Seal** nships of elements in the seal part of the sentence <u>л</u> — 沪イ The project NB V . 2015 obtained HKGBC 緑建環評 HKG 建環評 Do not use the logo alone Do not rotate the seal Do not change the words and settings within the seal 泊金 V1.2 2015 記金 25 NB V1.2 2015 HKGBC HKGBC 還評 緑建環評

Contact Us





Address: 1/F, Jockey Club Environmental Building, 77 Tat Chee Avenue, Kowloon Tong, Hong Kong Tel.: 3994 8813 Email: beamplus@hkgbc.org.hk